




# PTN

PTN racks have a load rating of 12,250 lbs. and feature wider main channels for larger cable bundles, increasing the overall rack width to 24". This rack features fully welded construction with rack depths of 27.5" and 32.5", and available RU heights of 24RU, 37RU, 40RU and 44RU. They can be easily joined together or used as standalone racks. PTN racks include two pairs of fully adjustable mounting channels featuring individually numbered RUs. PTN features two knockout plates in the back of the rack, two ground studs in the caster base, four 1,000 lb. leg levelers and mounting hardware. PTN racks are available in any of our 11 standard colors and custom colors are available upon request.



1

# PTN

	Overall	27.5" Depth	32.5" Depth
RU Height	Height	(24.5" usable depth)	(29.5" usable depth)
44RU (77")	82.75"	R-PTN-44U24-275	R-PTN-44U24-325
40RU (70")	75.75"	R-PTN-40U24-275	R-PTN-40U24-325
37RU (64.75")	70.5"	R-PTN-37U24-275	R-PTN-37U24-325
24RU (42")	44.75"	R-PTN-24U24-275	R-PTN-24U24-325

Note: Part numbers listed include two pairs of #10-32 Tapped mounting channels. For M6 square hole mounting channels, add "-S" at end of part number. Fine floor casters add 1.25" to overall height. Heavy-duty casters add 2" to overall height. Leg levelers add 5/8" to overall height.





**Doors: Face Mount** 

Flat Solid

44RU DK-AFS-44U22

40RU DK-AFS-40U22

35RU DK-AFS-35U22

27RU DK-AFS-27U22

21RU DK-AFS-21U22

18RU DK-AFS-18U22



Doors: Face Mount

Flat Screen

40RU DK-AFZ-40U22

35RU DK-AFZ-35U22

27RU DK-AFZ-27U22

21RU DK-AFZ-21U22

18RU DK-AFZ-18U22

DK-AFZ-44U22

44RU



**Flat Polycarbonate** 

44RU | DK-AFP-44U22

40RU DK-AFP-40U22

35RU DK-AFP-35U22

27RU DK-AFP-27U22

21RU DK-AFP-21U22

18RU DK-AFP-18U22

Doors: Face Mount

Doors: Flush MountFlat Slotted Vents44RUDK-BFV-44U2240RUDK-BFV-40U2235RUDK-BFV-35U22

27RU DK-BFV-27U22

21RU DK-BFV-21U22

18RU DK-BFV-18U22

Doors: Flush Mount Flat Solid 44RU DK-BFS-44U22 40RU DK-BFS-40U22

35RU DK-BFS-35U22

27RU DK-BFS-27U22

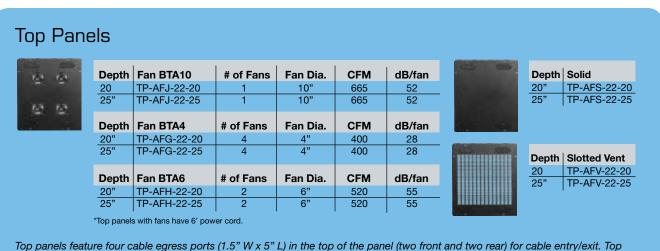
21RU DK-BFS-21U22

18RU DK-BFS-18U22

4 9		
12		
	-	
200	122	
16		
	1.00	
10	•	
-		-
	8	
H		
1 2		
	•	
4	•	

	Mounting Chan	
	#10-32 Tapped	M6 Square Hole
	MCL-T-44RU	MCL-S-44RU
40RL	MCL-T-40RU	MCL-S-40RU
35RL	MCL-T-35RU	MCL-S-35RU
	MCL-T-27RU	MCL-S-27RU
21RL	MCL-T-21RU	MCL-S-21RU
18RL	MCL-T-18RU	MCL-S-18RU

Note: Mounting channels are sold in pairs. All doors have a keyed lock handle and are reversible to be left or right handed.



Top panels feature four cable egress ports (1.5" W x 5" L) in the top of the panel (two front and two rear) for cable entry/exit. To panels with fans are 115v.







Drawers Solid 2RU UA-DR2 3RU UA-DR3 4RU UA-DR4



Drawers Solid with Lock 2RU UA-DR2-LK 3RU UA-DR3-LK 4RU UA-DR4-LK



Installer's Choice drawers install easily to provide storage for extra cables, remote controls or media. The lock box installs easily to provide secure, keyaccessible storage for your valuable AV accessories.



Lock Box3RUUA-DR3-LK-FH4RUUA-DR4-LK-FH



ShelvesRetractable2RUUA-SHR23RUUA-SHR3



Shelves Solid Front Face 1RU UA-SHS1 2RU UA-SHS2

### Shelves

Our light duty shelves are capable of supporting components up to 50 lbs., with the exception of the 1RU shelf that holds 15 lbs. They are designed with vents to keep equipment cool. Hold-down brackets can be ordered separately for previously purchased shelves. Vented shelves with hold-down brackets hold components safely in place.

Our heavy duty shelves are adjustable from 17" to 40".



 Shelves

 Vented

 1RU
 UA-SH1

 2RU
 UA-SH2

 3RU
 UA-SH3

 4RU
 UA-SH4

 5RU
 UA-SH5



Shelves Vented with Hold-Down Bracket 1RU UA-SH1-KB 2RU UA-SH2-KB 3RU UA-SH3-KB 4RU UA-SH4-KB 5RU UA-SH5-KB



Heavy Duty Shelf Solid SHAS-1U24



3

Heavy Duty Shelf Vented SHAV-1U24 Don't see your accessory? Just ask. We do custom manufacturing.

# Rack Accessories



	Solid Blanking Pane
1RU	UA-BPS1
2RU	UA-BPS2
3RU	UA-BPS3
4RU	UA-BPS4
5RU	UA-BPS5



els



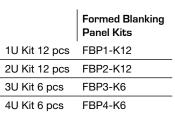
# **Blanking Panels**

Solid blanking panels serve both form and function, filling out empty rack space and directing air where needed. Vented blanking panels allow heat produced by components to dissipate while covering any blank space between components.





	Formed Blanking Panels		
1U	FBP1		
2U	FBP2		
3U	FBP3		
4U	FBP4		
5U	FBP5		
6U	FBP6		






CHGA-2030 (20" to 30" Depths) CHGA-3142 (31" to 42" Depths)

# Adjustable Chassis Guides

Chassis guides have a 2" H x 2" W profile and are fully adjustable from 20" through 42". The flanges support component-mounted hardware in a minimal profile. Chassis guides support up to 125 lbs.



Note: AMCO offers additional color choices (up to 2 per console) for no extra charge. Custom colors are available and quoted upon request.





#### 1RU Fan Stack Ultra-Quiet Fans with Front Exhaust

Fan stack units provide active cooling for your electronic components within the rack. These units install as easily as a shelf and have a five-foot power cord. Fans turn on from 83°- 85° keeping components cool.

	CFM (total)	DB	Voltage	# of Fans	Fan Dia.	Depth
UA-FS1-S8	120	27	115	2	4.75"	8"
UA-FS1-S14	120	27	115	2	4.75"	14"



# Fan Panel

#### **Ultra-Quiet Fans**

Fan panels provide active cooling for your electronic components within the rack. These units install as easily as a blanking panel and have a five-foot power cord. Fans turn on from 83°- 85° keeping components cool.

	CFM (total)	M (total) DB Voltage # of Fans Fan Dia. F		Rack Height		
UA-QF2-2	50	28	115	2	3"	2RU
UA-QF2-4	100	28	115	4	3"	2RU
UA-QF3-2	120	27	115	2	4.75"	3RU



#### Digital Display Fan Panel Ultra-Quiet Fans With Display

Fan panels with a digital display allow you to set the sensor to a specific temperature range of 58° to a programmable max and have a six-foot power cord. This ensures that your electronic components will operate at peak performance.

	CFM (total)	DB	Voltage	# of Fans	Fan Dia.	Rack Height
UA-QFD2-2	50	28	115	2	3"	2RU
UA-QFD2-4	100	28	115	4	3"	2RU
UA-QFD3-2	120	27	115	2	4.75"	3RU

Power Strips Power cords are 10 feet long.						
Circuits NEMA Outlet NEMA Plug Type Voltage Number of Outlets						
VPDU (vertical 48" long)	(1) 15 amp	5-15r	5-15A	115	12	
HPDU (horizontal 17" long)	(1) 15 amp	5-15r	5-15A	115	6	

Don't see your accessory? Just ask. We do custom manufacturing.

# **Rack Accessories**



Round Lacing Bar UA-LBR2



Lacing Bar Straight Style UA-LB3



**Lacing Bar "C" Style** UA-LB2

Adjustable Lacing Strip

UA-LBA-1421 (14" - 21" depth)

UA-LBA-2537 (25" -37" depth)


UA-LBA-1421-2U (14" - 21" depth)

UA-LBA-2537-2U (25" -37" depth)

UA-LB4 UA-LB6

1RU

2RU



Vertical Cable Lacing Strip 5" Wide CLS-44U-5 CLS-40U-5 CLS-37U-5 CLS-35U-5 CLS-27U-5 CLS-24U-5

CLS-21U-5 CLS-18U-5



Joining Kit UA130



Hardware Kit T441



Hardware Kit HK500



Fine Floor Caster CA-C125

Cable Ring Kit

HK-CR1

Hardware Kit HK1032-25



Hardware Kit HKDZ-25



Heavy Duty Caster CA-C660

# Lacing Bars

Lacing bars are available in packs of five.

# Lacing Strips

Vertical cable lacing strips provide mounting support for PDUs and cabling. Horizontal cable lacing strips provide cable management of the side or rear of the frame. Cable lacing strips have a combination of M6 holes for cable ring mounting (HK-CR1) or equipment tie-down, while the slots can accept cable ties, fasteners, etc. Lacing strips are sold individually.

# Cable Ring Kit

Cable rings easily mount to M6 holes in power/cable panels or cable lacing strips and provide an immediate tie-down point for cabling.

# Joining Kit

Join racks together using simple #1/4-20 hex and lock nut hardware.

# Hardware Kits

Additional mounting hardware is available for equipment mounting.

#### 10-32 Tapped Hole Mounting Hardware Kits

**T441**\*- (25) 10-32 X 1/2 black phillips pan head screw w/washer **HK500**\*- (500) 10-32 x 1/2 black phillips pan head w/washer

#### **Square Hole Mounting Hardware Kits**

**HK-1032-25**- (25) 10-32 nut retainer (25) 10-32 X 1/2 black phillips pan head screw w/ washer **HKDZ-25**- (25) M6 Metric Dzus easy inserts and M6 clear chromate screws

Note: \*Also available with SnapRax.

Note: 50 pcs kit available for HKDZ-25 and HK1032-25. Replace 25 with 50 in part number. (i.e., HK1032-25 becomes HK1032-50)

### Casters

Fine floor casters have a load rating of 120 lbs. each and add 1.25" to overall height. Heavy-duty casters have a load rating of 600 lbs. each and add 2" to overall height.